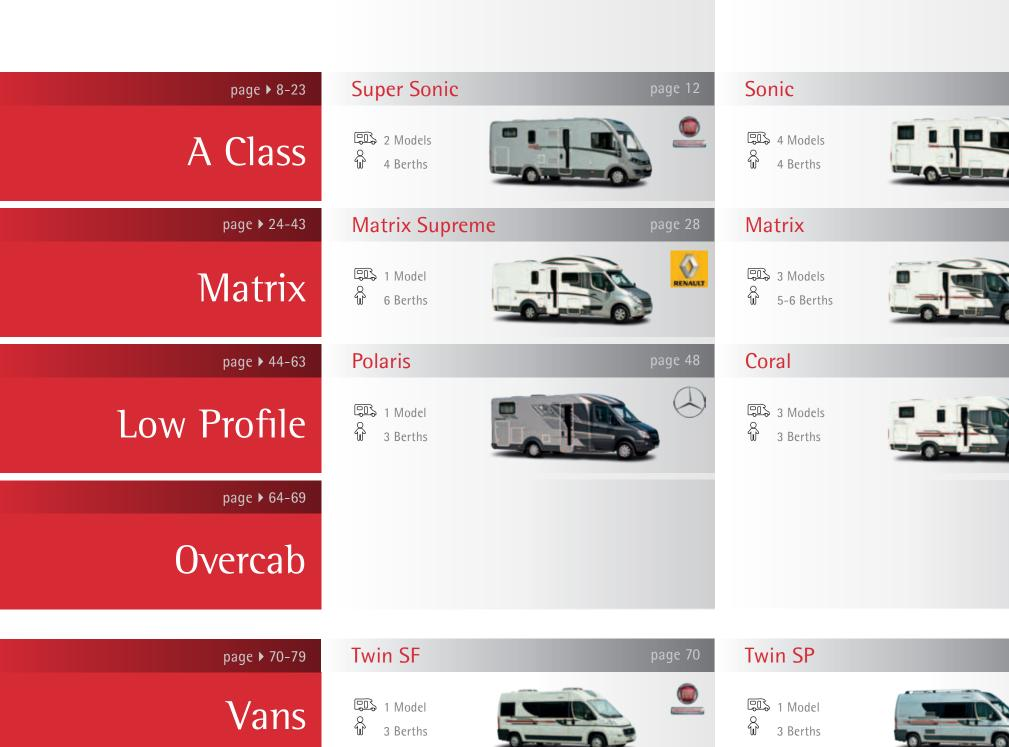


adria motorhomes



Matrix Axess page 36 1 Model 4 Berths







Adria Motorhomes





Your wishes... our dreams... your aspirations... our dedication... your needs... our pride... Your Adria Motorhome.

Adria Mobil

No matter where you plan to travel, there's an Adria Mobil leisure vehicle to suit your lifestyle. Craftsmanship, dedication and knowledge dating back over 46 years ensure that at every stage of planning, from initial design concepts, market research, through to the final construction and finishing touches, Adria provides the very best for its customers.

With today's globally demanding market requirements, Adria Mobil situated in the beautiful surroundings of Novo mesto - right in the heart of Slovenia. Adria Mobil as a global manufacturer is ready to adapt to all needs, dreams and wishes throughout Europe and beyond.

Investing in local people and in the future, Adria has the large and technologically advanced factory for producing leisure vehicles in Europe; infrastructure that enables production of high quality products.







ADRIA MOBIL IS CERTIFIED FOR QUALITY MANAGEMENT SYSTEM (ISO 9001) AND ENVIRONMENTAL MANAGEMENT SYSTEM (ISO 14000) BY TÜV SÜD MANAGEMENT SERVICE GMBH



Thermobuild

We are so confident in our "Tried and Trusted" method that we have increased our body warranty to 10 years!

Adria Mobil Design and Construction

- All Vehicles are thermally insulated and perform in any leisure climate
- Sophisticated interior airflow management
- Latest heating and ventilation technology
- Leading body insulation standards
- Leading build quality and durability standards

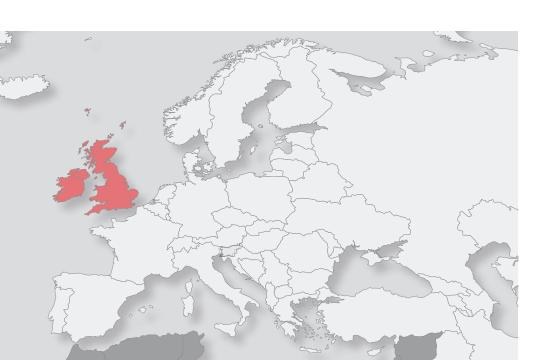
ADRIA PRODUCTS ARE MANUFACTURED IN ONE OF EUROPES NEWEST, LARGEST AND MOST ADVANCED PRODUCTION FACILITIES.





Peace of Mind Holidays throughout Europe, and the

World. Adria cares for its products and its customers long after the initial purchase has been made. Dedicated and professional distribution networks with sales and aftersales teams in most European countries and even beyond, you have the peace of mind every minute of your vacation that you are always in safe hands.




Adria Team United Kingdom

Adria Concessionaires are situated in the idyllic surroundings of Long Melford, deep in the heart of the beautiful countryside of Suffolk. Constant training, personal dedication, and excellent infrastructure ensure that the UK Adria network is well supported enabling a first class service to the end customer.

During Your Well Deserved Vacation You can be Assured of Adria Support in the Following Countries:

Australia, Austria, Belgium, Croatia, Czech Republic, Estonia, Denmark, Finland, France, Germany, Hungary, Ireland, Italy, Japan, The Netherlands, Norway, Poland, Portugal, Romania, Russia, Serbia, Slovakia, Slovenia, South Korea, Spain, Sweden, Switzerland, United Kingdom.



Adria social network



www.caravanning-club.com

Share all your Leisure Adventures and experiences with other users by joining caravanning-club.com

Join caravanning-club.com, the latest way to share all your experiences, ideas, gain advice or to just simply chat and meet other leisure enthusiasts from all over the world. Adria's brand new social networking website is open to everyone who wishes to join and brings you a whole new experience of leisure.







ADRIA SHOP: www.adria-mobil-shop.com





Your 5* Star Room with a View



Super Sonic - Sonic

A Class

2.3 (130) 35L - 3.0 (180) 43H

7.04m Length





2.29m Width

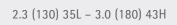




2.96m Height



Super Sonic





7.04m Length





2.29m Width







Sonic

Elegant ambiance and stylish size combined with solid durable construction using the latest technology and quality components. All the essential ingredients that make the Sonic Family, Adria's fully integrated range of motorhomes in a league of their own.

Integrated motorhomes are distinguished by the large panoramic windscreen and seamless connection between the cab and the living area, yet Adria can do this to the beauty that is the Sonic. The distinctive aerodynamic front with its clean design lines and powerful presence is the epitome of modern technology.

The Sonic Family consists of three ranges that all bring you luxury touring. Sonic Axcess is the entry level, Sonic brings you a higher level of finish and specification whilst Super Sonic leads the way in luxury and fulfils the needs, wishes and aspirations for those who desire exclusivity.

exterior features

A Class







- Aerodynamic body shape for improved fuel efficiency
- Solid and Robust Bodyshell
- Unique and stylish front body design

- Increased safety features with high visbility mirrors
- Stunning rear wall design with exclusive Adria lights

Super Sonic



- full metalic silver body with aluminium sides
- upgraded ALKO chassis
- underfloor storage with access from the exterior

Sonic



- white colour body in polyester
- multifuntional entrance doors with integrated window
- complete dynamic rear wall with fully integrated lights











interior features

A Class

- Spacious lounge with adjustable table
- Spacious bathroom with separate shower cubicle
- Excellent sleeping solutions with a multi-position drop down bed
- LED Lighting and sumptuous soft furnishings provide comfort and style
- L shape functional kitchen

Super Sonic



- Fully integrated Alde central heating system
- Great insulation qualities
- Fully equipped L shape kitchen





Sonic



- Stylish interior design with LED lighting
- Fully equipped L Shape kitchen
- Spacious lounges and large fixed beds





Sound of Supremacy



1 701 SC



1 701 SL



Super Sonic sets the benchmark for all other integrated motorhomes. The second your eyes see the stunning silver exterior you know that you are witnessing the harmonious combination of quality construction and design excellence. Produced on the AL-KO chassis for increased stability the Super Sonic, along with its 'Wide' wheels and large mirrors provides safety in abundance.



Sound of Supremacy







Soft furnishing schemes are complimented by LED lights and a beautiful two tone furniture finish. Alde wet central heating and under floor heating ensure constant comfort. Large lounges for entertaining, equipped kitchens for cooking and spacious washrooms for refreshing. Super Sonic has it all.





^{*} Please note all pictures showing LH drive vehicles are for illustrative purposes only. All UK vehicles are RH drive.







Enjoy one of the best night's sleeps thanks to the comfortable, sprung mattresses on the largest beds available. The multi position electric front bed is cleverly disguised during the day and converts to a large double bed, whilst the permanent rear beds are surrounded by luxury living.









Sound of silence



1 700 SC

1 700 SL

1 700 SP

1 700 ST





Sonic

The Sonic is certain to turn heads wherever you venture. Robust construction and a full polyester body shell ensure that the Sonic can withstand all the forces of nature and will stand the test of time. Boasting specification and innovative technology with layouts to suit all needs and requirements, the Sonic really is the integrated motorhome to aspire to.



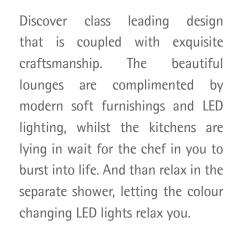
Sonic

Sound of Silence













^{*} Please note all pictures showing LH drive vehicles are for illustrative purposes only. All UK vehicles are RH drive.





Sonic



The Sonic's many different night time configurations guarantee a good night's sleep. Natural feeling of the mattresses provide maximum comfort whilst the adjustable headrests allow you to set your optimum comfort level. After the stress of everyday life you need to relax and the Sonic provides every ingredient for a successful nights sleep.





A Class

SUPER SONIC

- Metallic Silver body with aluminium sides on an upgraded Alko chassis
- Market leading Alde central heating system
- Fully equipped L shaped kitchen
- Thermobuild construction method, exclusive to Adria

SONIC


- White durable Polyester bodyshell with fully integrated lights
- Thermobuild construction method, exclusive to Adria
- Fully equipped L shaped kitchen
- A variety of popular layout plans

SONIC

SUPER SONIC

ALL ON EURO 5 ENGINE

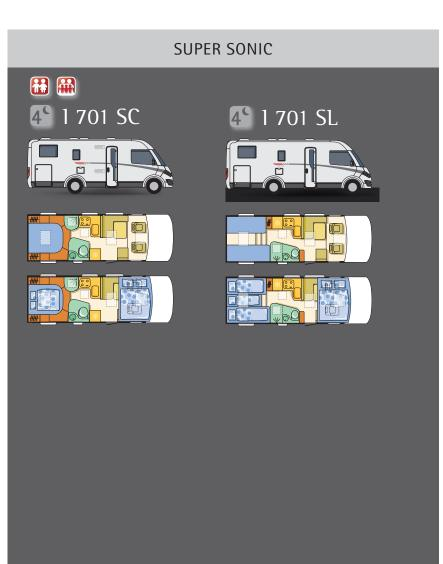




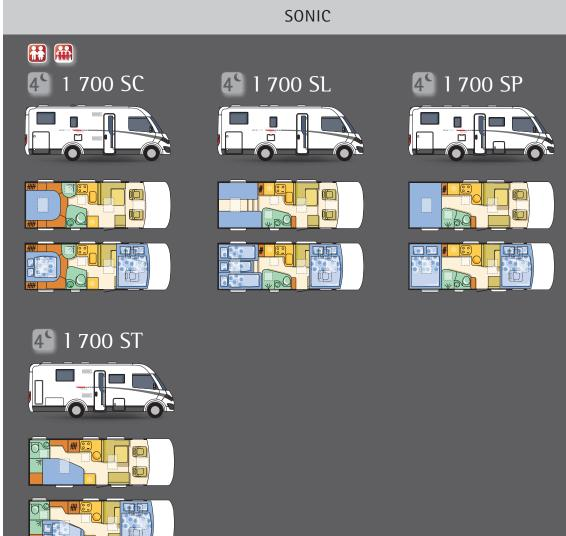
- Engines 2.3 (130) 3.0 (180)
- Power 130 180 Hp
- Improved Euro 5 engine with improved power and less fuel consumption
- Particulate filter standard on all engines
- New design cab dashboard and improved functions
- Improved driving a safety features
- New front suspension springs for improved vehicle performance

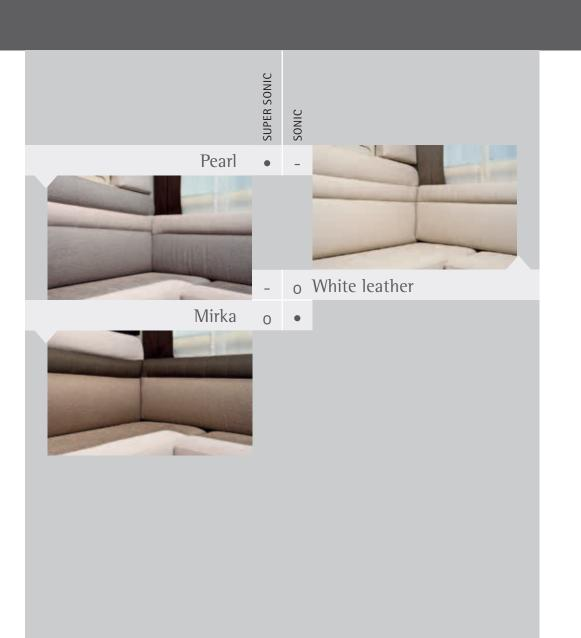
7	۳		۰	۳		SUPER SONIC
SUPER SONIC	SONIC		SUPER SONIC	SONIC		Metallic Grey
•	-	ALKO chassis	-	•	17 inch wheels	
•	•	Elevating bed solution	•	•	Heated Waste Water Tank	SONIC
•	•	Spacious Garage	•	•	Separate Shower Cublicle	White
•	•	Ergonomic Seats	-	•	Durable Polyester Bodyshell	
•	•	Spinflo Cooker				
•	•	150L Refrigerator				

A Class



Models for couples Kitchen Table Bathroom Sitting group Floor No. Number of Berths Wardrobe







Sonic





Sleek and Spacious



Matrix Supreme - Matrix - Matrix Axess

ĘŎ;

Engines 2.3 (150) 35H

1 Model

6 Berths

Overall length 7.76m

Width 2.29m

Height 2.85m



matrix

Matrix Supreme

Engines 2.3 (130) 35L – 3.0 (180) 43H ↔

3 Models

6 Berths

←➤ Length 7.37m

Width 2.29m

Height 2.8m



Matrix

Engines 2.3 (130) 35L - 2.3 (150) 35L -

◆ Overall length 5.99m

T-1

Width 2.29m

1 Model 4 Berths

Height 2.8m



Matrix Axess

Adria's range of Crossover motorhomes - the Matrix family give you the best of all available solutions. Externally an eye catching, streamlined low-profile motorhome that boasts excellent aerodynamics delivering impressive low fuel consumption figures. Whilst internally providing the flexibility of multiple sleeping berths with permanent full size beds.

Solid durable polyester construction will stand the test of time and all weather conditions that you may experience when you are on your vacation whilst stylish graphics add that touch of modern elegance that ensures you will always turn heads and be remembered.

Re-inventing the way that we produce and use motorhomes, the Matrix family is leading the way in the future design and practical usage of our leisure time. The Matrix Family – the motorhome range of true stature and elegance.

exterior features

matrix models







- Sleek and spacious motorhome with revolutionary drop down bed
- Aerodynamic body shape to reduce fuel consumption
- Available in a variety of engine and colour options

- Durable Polyester bodyshell
- Excellent garages and storage facilities

Matrix Supreme



- ADAC Safety Test Winner
- Renault Master chassis
- Dynamic rear wall design

Matrix



- Fully insulated and designed for all year round usage
- Up to 5 travelling seats
- Spacious garages



Matrix Axess



- Under 6 metres in overall length
- 4 Travelling seats













interior features

matrix models

- Multi-position elevating pull down bed
- Spacious lounges
- L Shape fully equipped kitchens

- A variety of popular layouts throughout the range
- Modern and contemporary furniture and fabrics

Matrix Supreme



- Market leading Alde central heating system
- Fully equipped and practical kitchen
- Comfortable and stylish





Matrix



- Fully equipped kitchens with large fridges
- Spacious optional L Dinette lounge
- Easy to use NEW touch screen control panel

Matrix Axess



- Modern interior design
- Spacious lounge with side sofa
- Large end kitchen





Master of its class



M 687 SL







Matrix Supreme

The Supreme externally offers the attributes such as aerodynamic design, excellent fuel consumption figures and strong durable polyester construction, however there is one unique difference that sets it apart. The Matrix Supreme is produced on the Renault Master chassis offering two different engine choices on a 2.3L and a choice of two colour cabs, silver and white.



Matrix Supreme

Master of its class







Internally the Supreme delivers just in the way you would expect. Alde wet central heating and under floor heating provide constant warmth and comfort whilst the modern fresh furniture design adds a touch of elegant class that leaves you feeling you are part of something very special.





^{*} Please note all pictures showing LH drive vehicles are for illustrative purposes only. All UK vehicles are RH drive.





Matrix Supreme



The unique multi position electric front bed provides not only a comfortable sleeping place during the night but also an excellent storage area. With the bed fully down you still have access inside the motorhome. Towards the rear are further sleeping arrangements all featuring comfortable mattresses to ensure a good nights sleep.









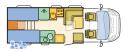
sleek & spacious



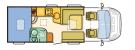
M 650 SF



M 680 SL



M 680 SP





Matrix

The Matrix is probably the most perfectly coordinated motorhome available today. Timeless design is combined with practical usage; all formed from quality construction methods using the finest of components. The durable polyester body shell is disguised by the beauty of stylish graphics which dynamically draw your eyes into the curvaceous design of the smooth integration between the cab and habitation area.



Matrix

sleek & spacious













^{*} Please note all pictures showing LH drive vehicles are for illustrative purposes only. All UK vehicles are RH drive.





Matrix



Spoilt for choice....with so many comfortable sleeping arrangements for up to 6 people, the Matrix really does spoil you for choice when it comes to night-time. One thing that is guaranteed is comfort thanks to the mattresses and adjustable head supports.





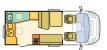




Compact yet spacious



M 590 SG



0

Matrix Axess

It's streamline in design, it's robust in construction, and it's very affordable. The Matrix Axess provides various attributes at an affordable price. The entry level range of the Matrix family offers strong reliable construction that will give endless memorable vacations for the whole family.



Matrix Axess

Compact yet spacious







Even though the Axess is the entry level range of the family, washrooms and kitchens are both well equipped whilst the lounge area has a vast amount of space to easily keep the family comfortable or even entertain the quests. The light modern fresh furniture provides an open airy feeling of space.





^{*} Please note all pictures showing LH drive vehicles are for illustrative purposes only. All UK vehicles are RH drive.





Matrix Axess



Drop down the multi position front bed and within seconds you will unveil a large comfortable double bed, if ones not enough, many of the models in the range feature further bed arrangements at the rear all providing maximum comfort.





matrix

MATRIX SUPREME

- ADAC Motorhome Safety Test Winner 2011
- Market Leading Alde Heating system with proven cold chamber testing

MATRIX

- Fully insulated motorhome designed for all year round usage
- Up to 5 travelling seats
- Fully equipped kitchens and spacious lounges

MATRIX AXESS

- Only 5.99m overall length, great for everyday use
- Modern and contemporary interior design
- BRAND NEW for 2013

ALL ON EURO 5 ENGINE







- Engines 2.3 (150) 35H
- Particulate filter as standard
- Power 150 HP
- Modern and stylish exterior design also available in optional Silver metallic
- Proven lower fuel consumption on new Renault Master chassis
- Comfortable driving with a wide cab area providing more leg room

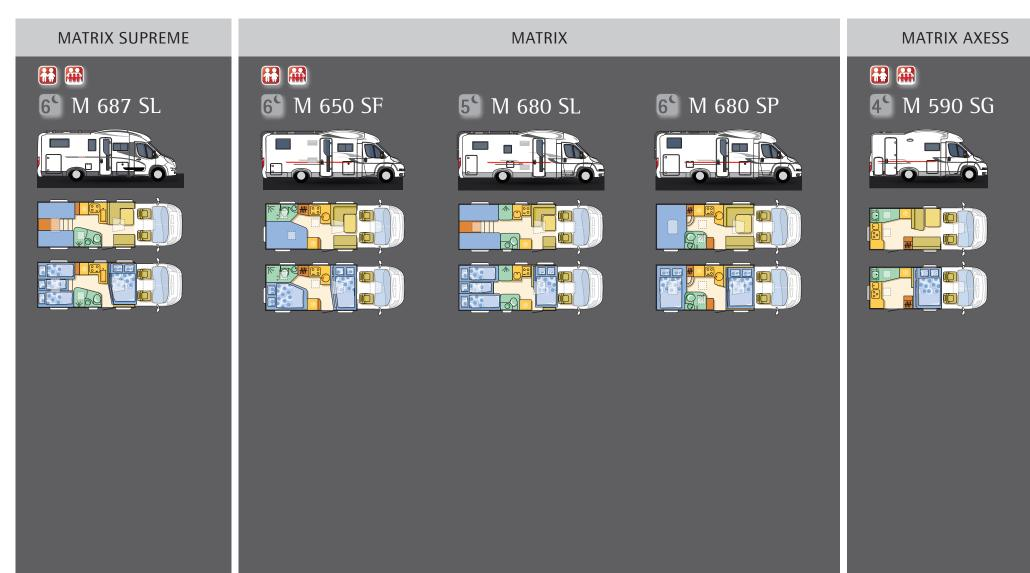


- Engines 2.3 (130) 35L 3.0 (180) 43H
- Power 130 150 HP
- New Euro 5 engine with less fuel consumption
- Particulate filter as standard on all engines
- New interior cab design with improved functions
- New front suspension springs for improved vehicle performance

ЛЕ					1E	ī				MATRIX	SUPREME
MATRIX SUPREME	MATRIX	MATRIX AXESS			MATRIX SUPREME	MATRIX	MATRIX AXESS				White QNE
-	-	•		Under 6 metres overall length	•	•	-		Heated Waste Water Tank		Grey aluminium metalic KNH
•	•	•	GFK	Polyester Bodyshell	-	•	•	190	190L Refrigerator	MA	TRIX
•	•	•		Gas Bottle Compartment	•	•	-		Spinflo Cooker		249 White
•	•	•	XXL	Spacious Garage	•	-	-		Alde Central Heating		600 Grey metallic
•	•	•		Multi-position elevating bed	•	-	-	**	150L Refrigerator		611 Silver grey metallic
										MATRI	X AXESS
-	•	-		5 travelling seats							249 White
•	-	-		Underfloor Heating							600 Grey metallic
											611 Silver grey metallic 41

matrix

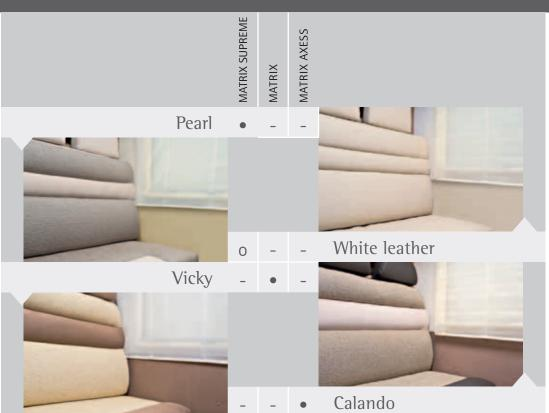














Style and Sophistication




Polaris - Coral - Sport

ह्र्ह्हें 313CDI, 316CDI, 319CDI

1 Models

3 Berths



Width 2.3m

Height 2.74m



Low Profile

Polaris

2.3 (130)35L - 3.0 (180) 43H

3 Models

3 Berths



Width 2.29m

Height 2.75m



Coral

🔭 2.3 (130) 35L

S 1 Model

3 Berths

Overall Length 7.35m

Width 2.3m

Height 2.75m



Adria's award winning range of semi integrated motorhomes caters for all types connoisseurs, whether its couples or families. The Polaris with its sheer abundance of luxury for couples who demand the highest in aesthetic beauty, right through to the Sport range for families who lead fast moving life's and require only the basic ingredients for deserved vacations.

Adria Semi Integrated motorhomes benefit from exceptional construction quality with GfK and having a low centre of gravity are easy to manoeuvre through those long winding country roads and the narrow lanes along the coast, ensuring no destination can remain undiscovered. Then once you've arrived at your destination you will have no finer home to sit back and relax in, every Adria Semi-integrated motorhome possessing all the creature comforts for that home from home experience.

exterior features

low profile models







- Low profile body reducing fuel consumption
- Optional panoramic roof window
- Exceptional build quality with dent restistant Polyester bodyshell
- Choice of exterior paint colours on Sport and Coral
- Spacious Garages
- Optional Alloy Wheels available

Polaris



- Mercedes Sprinter chassis
- ALKO Chassis
- Unique exterior design with Aluminium Silver bodyshell

Coral



- Fiat Ducato chassis
- Rear wall with fully integrated lights
- Optional Seitz entrance door with flyscreen and window

Sport




- Fiat Ducato Chassis
- Optional Metallic Paint











interior features

low profile models

- A variety of different layouts available
- Exceptional build quality
- Excellent ventilation throughout the motorhome

- Contemporary and stylish interior design
- Fully equipped kitchens

Polaris



- Market leading Alde Central Heating system
- Luxurious interior furnishings featuring high gloss furniture
- Fantastic kitchen storage and marble effect worktop

Coral



- Up to 5 travelling seats
- Functional and fully equipped L Kitchen

Sport



- Contemporary interior furniture design
- Optional Ambient lighting





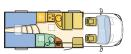




perfection crafted just for you



polaris SL





Polaris

The luxury Polaris will leave you breathless. Just the slight glimmer of the metallic silver exterior leaves you with the feeling that you have witnessed a tangible air of exclusivity. But the Polaris is not just a work of art to delight the eye. Produced on the AL-KO chassis with a Mercedes Benz engine, the Polaris provides performance and road stability in abundance whilst the large garage at the rear provides you with excellent storage options.



Polaris

perfection crafted just for you







The Polaris is the true all weather motorhome. Equipped with Alde wet central heating and under-floor heating, you are sure to be warm all the time. Comfort is also high on the list; sumptuous fabrics in the lounge allow you to relax whilst the stunning kitchen is a joy to cook in. Luxury continues into the well presented washroom.





^{*} Please note all pictures showing LH drive vehicles are for illustrative purposes only. All UK vehicles are RH drive.





Polaris



The rear of the Polaris provides you with two large single beds which will leave you at the helm of luxury. Surrounded by the high gloss furniture finish and LED lighting you will be forgiven for thinking you are on a million pound yacht floating in the ocean.





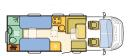




travel in style



S 670 SLT



S 670 SU



S 680 ST





Coral

Coral is the name that is renowned for reliability. The strong polyester body shell gives strength and durability that will last for years while the stylish graphics and sleek low profile appearance make the statement of refined style. With many different layouts to choose from it's easy to see why the Coral has been the most recognised name in motorhome ownership for many years.



Coral

travel in style







The interior of the Coral offers everything that is needed for a peace of mind vacation. Comfortable large lounges, well equipped kitchens with everything close to hand and spacious washrooms. All the basics plus a good level of specification, Coral has it all.





^{*} Please note all pictures showing LH drive vehicles are for illustrative purposes only. All UK vehicles are RH drive.





Coral



With so many different layouts to choose from, all featuring large sumptuous comfortable beds it's easy to see why the Coral is recognised for true comfort. Bedroom comfort is completed by mattresses that are complimented by adjustable head rests.









contemporary craftsmanship



S 690 SC





Sport is the true family motorhome range for those who need to get up and go quickly. Layouts that satisfy all sizes of families are matched with the essential basics required for that memorable adventure. As with all Adria motorhomes, the polyester body shell and legendary build quality guarantee you will have years of enjoyment from your Sport representing outstanding value for money for many years to come.



contemporary craftsmanship







Boasting an impressive line of standard features the Sport delivers the essentials required for a deserved family vacation. Large lounges where the whole family can sit in comfort, well equipped kitchens and spacious washrooms that you will want to stay in for hours.





^{*} Please note all pictures showing LH drive vehicles are for illustrative purposes only. All UK vehicles are RH drive.







With so many different bed configurations available you will be spoilt for choice, one thing is for certain though and that's a good night's sleep thanks to the comfortable anti allergy mattresses and adjustable head rests





low profile

POLARIS

- Mercedes Sprinter base vehicle on an Alko chassis
- Unique exterior design with a silver aluminium bodyshell
- Market leading Alde central heating system
- Luxury interior design with high gloss furniture

CORAL

- Optional L Dinette lounge for flexible dining
- Fully equipped L shape kitchen
- Up to 5 travelling seats

SPORT

- Contemporary interior design
- Optional Ambient lighting
- Popular Island bed layout

ALL ON EURO 5 ENGINE





www.fiatcamper.c



Mercedes-Benz

- Engines 313, 316, 319 CDI
- Particulate filter standard on all engines
- Power 129, 163, 190 HP
- European breakdown cover

Security features: Adaptive ESP, acceleration

- skid control, electronic brake force distribution, brake assist and stability control
- Improved fuel economy and legendary

 durability means more miles between fill-ups and maintenance



- Engines 2.3 (130) 35L
- Power 130 180 HP
- The new and improved Euro 5 engine offers more power yet lower fuel consumption
- Particulate filter as standard on all engines
- New style interior cab with improved dashboard facilities
- Available in a variety of exterior paint options

POLARIS	CORAL	SPORT			POLARIS	CORAL	SPORT		
_	•	•	GFK	Polyester Bodyshell	•	-	-	AL-KO	ALKO chassis
•	•	•	XXI	Spacious Garages	•	•	•	wc	Shower & WC
-	•	-		Up to 5 travelling seats	•	•	-		Ergonomic Seats
•	-	-		Alde underfloor heating	•	•	-		Spinflo Cooker
-	-	•		Gas Bottle compartment					
•	-	-		Alde Heating					
•	•	•	150	150L Refrigerator					
•	0	0		Heated Waste Water Tank					
-	•	•		Separate shower cubicle					

CORAL



249 | white



600 | Grey metallic



611 | Silver grey metallic

SPORT



249 | white

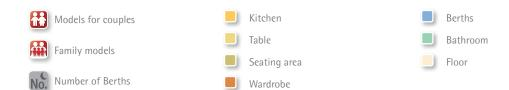



600 | Grey metallic



611 | Silver grey metallic

low profile

















£033

2.3 (130) 35L - 2.3 (150) 43H



2 Model



Sport

4-6 Berths



Length 5.99m - 7.23m



Width 2.29m - 2.33m



Height 2.75m - 3.1m



Overcab

Enjoy long vacations with the family and even take the friends, space equals comfort, – comfort equals happy memorable holidays.

When space and berths is the highest priority, an Alkoven

(overcab) is essential. The large area over the cab has multi uses. Primarily it provides a large double bed allowing you to comfortably sleep up to six adults in most layouts. However it can also be used as a large storage area when the bed is not in use.

style and sophistication



A 571 SP



A 660 DP



style and sophistication





many years to come.
















Fully insulated and ventilated the Alkoven (overcab) area offers perfect comfort. Complete with a large double mattress, safety support net, and ladder to gain access. The lounge areas are vast in size and can comfortably sit six people, the table even extends to assist when dining. With up to four beds to choose from sleeping six people, all with comfortable anti allergy mattresses you are certain of a quality night's sleep.



overcab

SPORT

ALL ON EURO 5 ENGINE



- Engines 2.3 (130) 2.3 (150)
- Power 130 150 HP
- The new and improved Euro 5 engine offers more power yet lower fuel consumption
- Particulate Filter as standard on all engines
- New style interior cab design with improved dashboard facilities
- Available in a variety of exterior paint colours



Spacious Garages with great storage



Fully insulated and ventilated overcab



Dent resistant Polyester bodyshell

- Exceptional build quality with proven durability
- Up to 6 travelling seats
- Excellent garage space
- NEW contemporary interior design
- Practical kitchens

U

• GFK

Polyester bodyshell

• XXL

Spacious Garages

Up to 6 travelling seats

Gas bottle compartment



249 | White




600 | Grey metallic



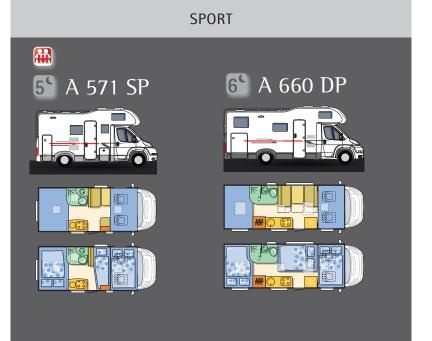
611 | Silver grey metallic

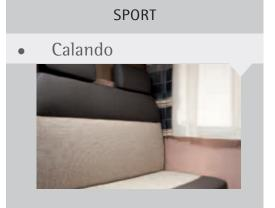




Kitchen









₹<u>Q</u>,}

2.3 (150) - 3.0 (180)

1 Model

3 Berths

← Length 5.99m

Width 2.05m

Height 2.58m



vans

Twin GT



2.3 (130) 33L - 2.3 (150) 35H



3 Berths



Length 5.99 – 6.36m



Width 2.05m



Height 2.58m



Today's fast pace of life and busy city streets require an agile adaptable approach. Adria's range of Van conversions called the Twin, offers modern automotive design that combines practical design with functional usage. With its compact dimensions both in length and width, the Twin is the ideal leisure vehicle for everyday usage. Whether it's a drive into town or to the supermarket, the Twin can comfortably meet the demand.

Twin SP / Twin SF / Twin SLX

functional & practical



Twin SF



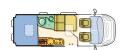
Twin SP



Twin SLX



Twin GT



Twin

functional & practical







When it comes to holidays, a short weekend break or even a long vacation no other Van conversion can offer more. Fully equipped with all the specification needed the Twin is your very own hotel on wheels and with its excellent insulation properties which also includes the door panels, you will always be warm and comfortable, no matter what the weather is outside.







Twin

Inside the Twin you will be amazed at the usage of space. Excellent storage areas and a good size kitchen with everything close to hand. The comfortable lounge has swivelling cab seats providing you with plenty of space whilst the Twin has some of the largest beds in its class. The beautiful two tone furniture finish is complimented by sumptuous soft furnishings that are excellently presented under the LED lights.







dare to be different

Available from Authorised Twin GT dealerships



Twin GT







Twin GT


The Twin GT is the ultimate in vehicle customisation. Produced in metallic black or metallic orange the GT features the option for you to select exterior graphic from the many choices available. Enter inside the GT and be prepared to be amazed. If the Titan furniture with carbon fibre effect trim and two tone leather fabrics do not blow you away then the levels of specification sure will. The audio visual option packs not only ensure you are seen as well as heard they allow you to customise your Twin, allowing you to be individual.



van

TWIN

ALL ON EURO 5 ENGINE



- Engines 2.3 (130) 3.0 (180)
- Power 130 180 HP
- The new and improved Euro 5 engine offers more power yet lower fuel consumption
- Particulate Filter as standard on all engines
- New style interior cab design with improved dashboard facilities
- Available in a variety of exterior paint colours



Wider entrance step for a safer and more comfortable entrance to the vehicle



Great insulation qualities



Spacious and practical storage facilities

TWIN

- Stylish design and a variety of layouts
- Sprung mattresses for extra sleeping comfort
- 4 travelling seats
- Adria ERGO bathroom in Twin SF

TWIN GT

- Dare to be different with unique style and design
- LED Lighting and Leather Upholstery
- Alloy Wheels and a selection of exterior graphics
- Available with a selection of entertainment packages

Berths

Kitchen

Table

Seating area

Wardrobe

4 Travelling Seats

Shower & WC

ERGO bath concept

•

97 L refrigerator



Spacious storage



Ergonomic seats



249 | White



611 | Silver aluminium metallic



632 | Metallic Black



600 | Grey metallic



505 | Orange metallic







A CLASS

MATRIX

OVERCAB







A CLASS



MATRIX

col	ect	tion
20	13	

2013	Super Sonic I 701 SC	Super Sonic I 701 SL	Sonic I 700 SC	Sonic I 700 SL	Sonic I 700 SP	Sonic I 700 ST	Matrix Supre M 687 SL	Matrix M 650 SF	Matrix M 680 SL	Matrix M 680 SP	Matrix Axess M 590 SG	
	Nr. of seats	4	4	4	4	4	4	4	5	5	5	4
GENERAL	Nr. of berths	4	4+1	4	4+1	4	4	4+1 /6+1	6	5+1	6	4
	Garage	•	•	•	•	•	•	•	-	•	•	•
	Single beds	-	•	-	•	-	-	•	-	•	-	-
	French bed	-	-	-	-	-	•	-	•	-	-	•
SLEEPING	Rear bed	-	-	-	-	•	-	-	-	-	•	-
SLEEFING	Freestanding double bed	•	-	•	-	-	-	-	-	-	-	-
	Fold-down beds	•	•	•	•	•	•	•	•	•	•	•
	Alcoven bed	-	-	-	-	-	-	-	-	-	-	-
	Semi-dinette	-	-	-	-	-	-	-	•	•	•	-
SEATING	Dinette	-	-	-	-	-	-	-	-	-	-	•
SEATING	L-shaped sitting area	•	•	•	•	•	•	•	0	0	0	-
	U-shaped sitting area	-	-	-	-	-	-	-	-	-	-	-
KITCHEN	Block kitchen	-	-	-	-	-	-	-	-	-	-	•
KITCHEN	L-shaped kitchen	•	•	•	•	•	•	•	•	•	•	-







		LOW PROFILE			OVEF	RCAB	VANS				
Polaris SL	Coral S 670 SLT	Coral S 680 ST	Coral S 690 SU	Sport S 690 SC	Sport A 571 SP	Sport A 660 DP	Twin SF	Twin SP	Twin	Twin SLX	
4	5	5	5	4	4	6	4	4	4	4	
3 (+1*)	3	3	3+1	3	5	6	2+1	2+1	2+1	2+1	
•	-	•	-	•	•	•	•	•	•	•	
•	•	-	•	-	-	-	-	-	-	•	
-	-	•	-	-	-	-	•	-	-	-	
-	-	-	-	-	•	•	-	•	•	-	
-	-	-	-	•	-	-	-	-	-	-	
-	-	-	-	-	-	-	-	-	-	-	
-	-	-	-	-	•	•	-	-	-	-	
•	•	•	•	•	•	-	•	•	•	•	
-	-	-	-	-	-	•	-	-	-	-	
-	0	0	0	-	-	-	-	-	-	-	
-	-	-	•	-	-	-	-	-	-	-	
-	-	-	-	-	•	•	•	•	•	•	
•	•	•	•	•	-	-	-	-	-	-	

• standard - not provided • option 79



living in motion



ADRIA CONCESSIONAIRES LTD

Hall Street, Long Melford, CO10 9JP SUFFOLK

Tel: 01787 888980 Fax: 01787 888981

mail: info@adria.co.uk www.adria.co.uk





The purpose of the catalogue is illustrative. Pictures inside the catalogue may include some elements not belonging to standard equipment or portray products belonging to different markets. Products may change from technical or commercial points of view in respect of regulations. Please contact your selected Dealer to obtain detailed information before purchasing.

Published by: Adria Mobil, d.o.o.; Produktion: Enigma Novo mesto d.o.o., www. enigma.si, Art Direction & Design: Mireille van Bremen, Design: Sebastjan Gliha, Andrej Novak; Photography: Branko Čeak, Jože Maček; Shutterstock; Copy: Neil Boulton; Styling: Vesna Vidrih, Liza Benedik, Meta Krese; Lythography: Tomo Per; Tack vare: Mueller, L'Occitane, Oliviers & Co., Tisoč in en dar; Printed by: Tiskarna Petrič

ADRIA MOBIL, d.o.o. Straška cesta 50 • 8000 Novo mesto • Slovenija Tel. ++386(0)7 393 71 00 • Fax: ++386(0)7 393 72 00 Email: info@adria-mobil.si • Website: www.adria-mobil.com

