











### INSTALLATION

Increase the volume of your caravan in the blink of an eye thanks to the easy manual or automatic installation of the pop-up with the exclusive EASY TOP system.



### ROAD HOLDING

With wind resistance reduced by one third compared to a traditional caravan, the EVASION makes towing easy and reduces your fuel consumption quite noticeably.



### TOLL ROADS

At less than 2 metres high, no surcharge is applicable on toll roads.



#### COUPLING

Its compact dimensions and light weight make coupling operations easy.



### GAS HEATING

(optional) Integrated silent ventilation Economical

Electronic controls



### STYROFOAM INSULATION (XPS)

Top-of-the-range sound and heat insulation enabling you to use your low-mount caravan all year round.



### ENTERING AND EXITING THE GARAGE

Only 2 m wide and 1.98 m high, it enters and exist your garage easily.









### EVASION 390 TDE

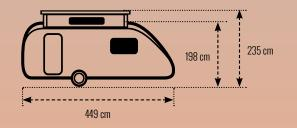





Thanks to its modular layout, the EVASION 390 TDE offers you 3 sleeping possibilities:

- Twin beds, 75 x 206 cm
- King-size bed, 190 x 206 cm
- Transverse bed, 140 x 190 cm
- + comfortable dining area

And don't forget the large bay windows offering unbeatable views of the world outside!











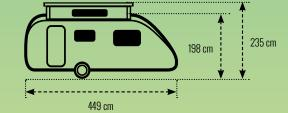
# EVASION 390 CP





Enjoy outstanding comfort in the EVASION 390 CP with its fixed bed with a slatted base and an ultra-comfortable mattress.

A pleasant and functional living area for topquality holidays.





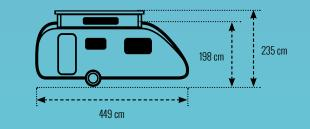
## EVASION 430 LJ





This compact model combines all the advantages of a large model:

- Optimum ergonomics: a spacious rear dining area, a large, fully-equipped kitchen, twin beds fit for a king and queen: 200 x 80 cm with a height adjustable head and ultra-comfortable mattresses some 17 cm thick
- Numerous storage areas: wardrobe, cupboards, shelves, recesses, glass cabinet, bottle-holder, pan drawer, etc.
- All this in an area less than 6 m long and 2 m wide!









### EVASION 430 CP

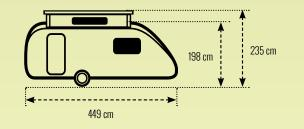




The EVASION 430 CP combines all the top features available in our range:

- Parents' room
- Large dining area
- Spacious storage areas
- Bathroom

With its fixed bed, a dining area that can be transformed into another bed and its spacious worktop, the EVASION 430 CP combines space, practicality, comfort and conviviality.



**—** 1П

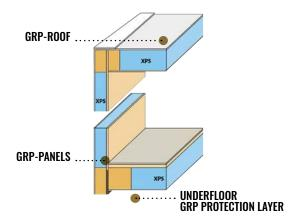
### **EXCLUSIVE SILVER TECHNOLOGY**

Damage caused by hail and moisture is the main threat to your caravan.

The conventional design adopted by most manufacturers guarantees neither sufficient protection in bad weather not efficient waterproofing. That is why Silver has developed an exclusive design that ensures the durability of your caravan. An almost unique quality promise: a manufacturer's waterproof warranty of up to 7 year\*.

Roof and sides with a polyester coasting limiting the damage caused by hail and other bad weather.

- A sub-floor made from robust polyester protecting against splashing water, salt and loose chippings.
- XPS foam insulation for optimum sealing
- \*This warranty is subject to a mandatory annual inspection conducted by an approved



### **ISOLATION**

Unlike other manufacturers, Silver does not content itself with conventional polystyrene insulation. The walls, roof and floor are insulated with XPS foam (Styrofoam). guaranteeing high-performance insulation.

### THE ADVANTAGES

- Reinforced protection
- Rot-proof material
- Easier and cheaper to repair than aluminium
- Resistance to UV rays and bad weather
- Polyester keeps its shape and colour

### **COMFORTABLE HEATING** SYSTEM

**EVASION** offers you the possibility of opting for an efficient gas heating system. The Truma VARIOHEAT model benefits from an integrated forced air system and is located under the bench seat, thereby freeing up considerable space.

### THE ADVANTAGES

- Economical
- Electronic controls
- Integrated safety mechanism
- No maintenance required

### **SLEEPCOMFORT**

The EVASION models offering optimum sleeping comfort thanks to the flawless quality of the "comfort" mattresses.



## DECORS



Newport



Cancun



Tokyo

#### LAYOUTS









King size bed

Transversal bed



















"\$" = standard "O" = optional "/" = not available	Evasion 390 TDE	Evasion 390 CP	Evasion 430 LJ	Evasion 430 CP
DIMENSIONS AND WEIGHTS				
Berths	2	3	3	4
Overall length (m)	5,37	5,37	5,98	5,98
Lenght for external body (m)	4,49	4,49	5,04	5,04
Internal length (m)	4,44	4,44	4,99	4,99
Overall height (m)	1,98	1,98	1,98	1,98
Internal height (m)	1,95	1,95	1,95	1,95
Overall width (m)	1,95	1,95	1,95	1,95
Estimated ex-works weight (kg)	920	920	1010	1000
Estimated mass in running order +/-5% (kg)	947	947	1037	1027
Estimated gross caravan weight (kg)	1100 /1200	1100 /1200	1200	1200
Technical payload increase	1300	1300	1300	1300
Awning lenght (m) +/- 5%	6,9	6,9	7,5	7,5
CHÂSSIS				
3rd stop light	S	S	S	S
Galvanized chassis and drawbar	S	S	S	S
Drawbar cover	S	S	S	S
Independant wheel with shock absorbers	S	S	S	S
Telescopic front wheel	S	S	S	S
Inertia braking, automatic reversing	S	S	S	S
AKS	S	S	S	S
Alloy wheel	S	S	S	S
Spare wheel in front box	S	S	S	S
All opening window with double glass partition	S	S	S	S
Gas locker	S	S	S	S
Whole polyester front face	S	S	S	S
Rear light support	S	S	S	S
Outside storage	S	S	S	S
GRP sides, roof and under body	S	S	S	S
Insulation through hydrophobe XPS	S	S	S	S
Roof lifting by roll bearing assistance	S	S	S	S
Automated pop-up roof (15 kg)	0	0	0	0
EXTERIOR				
Blind (15kg)	0 (2,70m)	0 (2,70m)	0 (3,00m)	0 (3,00m)
Preparation Bicycle carrier (47kg)	0	0	0	0
Mover (35kg)	0	0	0	0

"S" = standard "O" = optional "/" = not available	Evasion 390 TDE	Evasion 390 CP	Evasion 430 LJ	Evasion 430 CP
HABITATION				
VARIOHEAT TRUMA heater with blown air (10kg)	0	0	0	0
Mosquito blinds	S	S	S	S
LED spot lights	S	S	S	S
One part thermoformed door	S	S	S	S
Front door size (mm)	1410 x 530	1410 x 530	1410 x 530	1410 x 530
Extra storage compartment on the door	S	S	S	S
Flyscreen door	S	S	S	S
Seat edge opening	S	S	S	S
3 Stainless steel burners	S	S	S	S
Stainless stell sink	S	S	S	S
5L Electrical Water heater	S	S	S	S
10L Water heater (gas : 11 kg)	0	0	0	0
Tri-mixte fridge 85L	S	S	S	S
Fresh water tank 45L	S	S	S	S
Used water tank 30L	S	S	S	S
BATHROOM				
Toilet	S	S	S	S
Toilet cupboard	\$	S	S	S
Corner sink vanity unit	S	S	S	S
Shower pack (shower equipment, curtain)	S	S	S	S
Storing furniture under sink	S	S	S	S
Shower plate	S	S	S	S
BEDROOM				
Front dining room transforming in a 2 places bed	S (3 types)		1	1
Center dining room transforming in a 2 places bed	I	1	1	S (100x185cm)
Rear dining room transforming in a 1 place bed	I	1	S (190 x 60/125cm)	1
Front permanent bed 150 X 190cm	I	S (190 x 60/125cm)	1	S
High comfort mattress	I	S	S	S
Slatted bed frame	S	S	S	S
Twins bed	I	S	S 2x (80x200cm)	1
ELECTRICAL INSTALLATION				
Transformer 230/12 volts	S	S	S	S
Battery box	S	S	S	S
Sockets 230 V	S	S	S	S
Awning light	S	S	S	S
Floor heating (5kg)	0	0	0	0



TRIGANO VDL 1, avenue de Rochebonne - CS 69003 07302 TOURNON-SUR-RHÔNE CEDEX - FRANCE www.silver.camp